RETAIL, OFFICE & MEDICAL SPACE FOR LEASE





# COMING SOON: CENTRAL OHIO PRIMARY CARE PHYSICIANS!

NOW OPEN: STRETCHLAB, MUSE HAIR STUDIO & AQUATIC SWIM CLUB!

# POWELL CENTER

120-180 E. OLENTANGY STREET, POWELL, OHIO

### THE PROPERTY

 Premier retail, office and medical Space available for lease; 1,200 SF - last space available!

#### Ample parking

- Located immediately east of Downtown Powell
- Outstanding demographics in the area; \$175,180 household income
- Part of a community plaza that services the prestigious Downtown Business District
- Outparcels available

DEMOGRAPHICS

ESTIMATED POPULATION DAYIME EMPLOYESS 3 Miles: 55,376 5 Miles: 170,876 7 Miles: 298,032

3 Miles: 14,126 5 Miles: 74,302 7 Miles: 147,573

AVERAGE HH INCOME

3 Miles: \$208,334 5 Miles: \$178,689 7 Miles: \$162,779

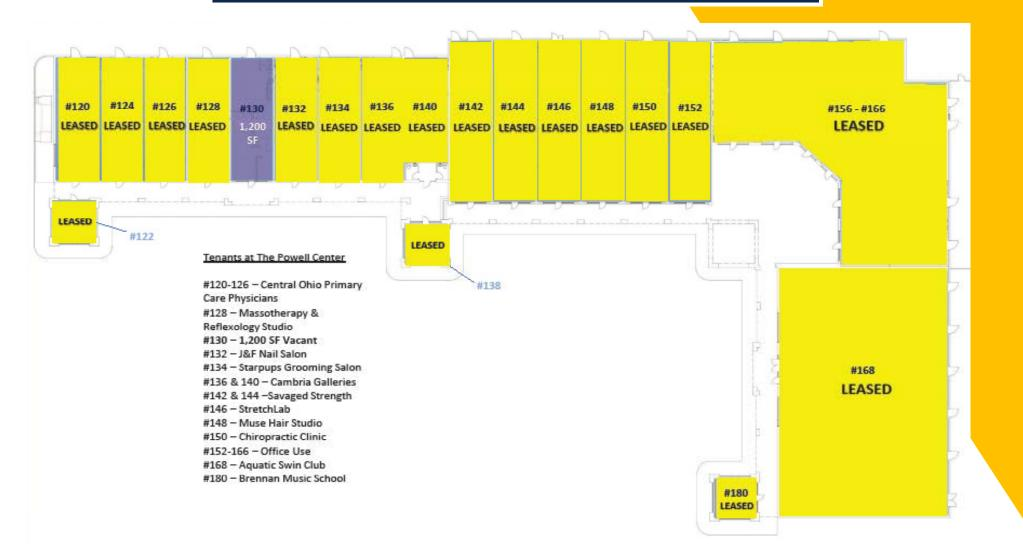
#### **Contact Agent:**

### RETAIL, OFFICE & MEDICAL SPACE FOR LEASE



AVAILABILITY

120-180 E. OLENTANGY STREET, POWELL, OHIO



#### **Contact Agent:**

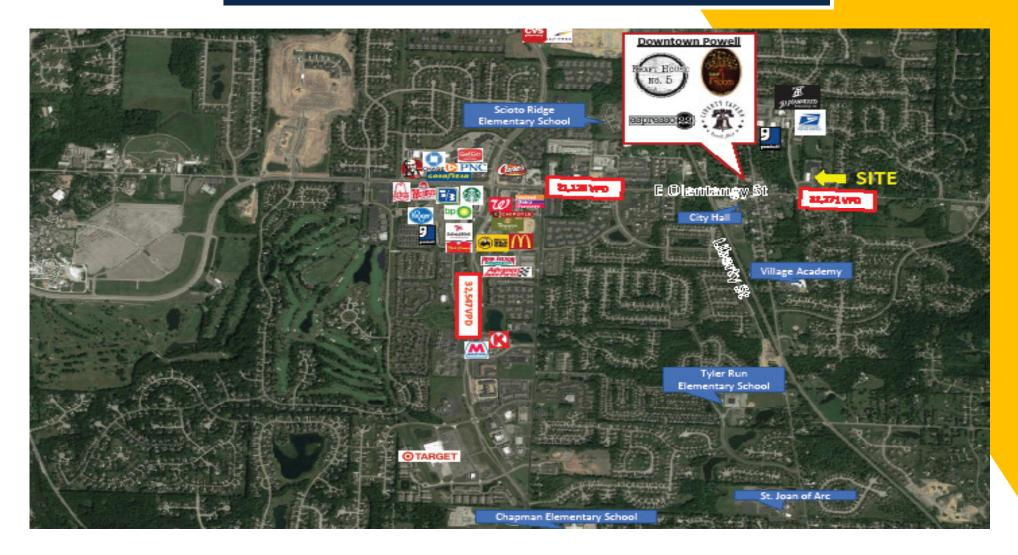
Carla Massara (216) 514-1400 ext 108 cmassara@kowitrealestate.com

Kowit & Company Real Estate Group | 216.514.1400 | www.kowitrealestate.com



# AERIAL

#### 120-180 E. OLENTANGY STREET, POWELL, OHIO



#### **Contact Agent:**

# KOWIT COMPANY

### CLOSE-UP AERIAL 120-180 E. OLENTANGY STREET, POWELL, OHIO



#### **Contact Agent:**



## DEMOGRAPHICS 120-180 E. OLENTANGY ST, POWELL, OHIO

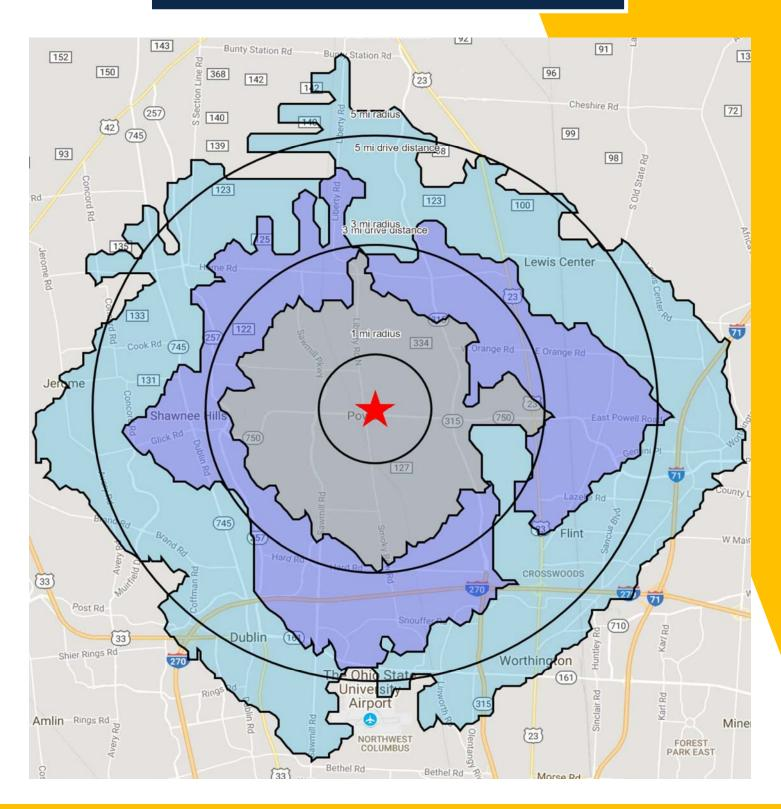
120 E Olentangy St Powell, OH 43065	3 mi radius	5 mi radius	7 mi radius
Population	_		
2023 Estimated Population	55,376	170.876	298,032
2028 Projected Population	59,715	184,416	317,660
2020 Census Population	53,663	166,704	294,767
2010 Census Population	47,066	135,701	240,805
Projected Annual Growth 2023 to 2028	1.6%	1.6%	1.3%
Historical Annual Growth 2010 to 2023	1.4%	2.0%	1.8%
2023 Median Age	39.7	37.7	37.4
Households			
2023 Estimated Households	20,078	65,505	118,775
2028 Projected Households	21,703	70,255	125,318
2020 Census Households	19,290	63,180	115,611
2010 Census Households	17,147	51,554	95,968
Projected Annual Growth 2023 to 2028	1.6%	1.5%	1.1%
Historical Annual Growth 2010 to 2023	1.3%	2.1%	1.8%
Race and Ethnicity			
2023 Estimated White	78.8%	73.6%	71.4%
2023 Estimated Black or African American	5.2%	7.1%	9.2%
2023 Estimated Asian or Pacific Islander	11.1%	13.4%	12.9%
2023 Estimated American Indian or Native Alaskan	0.1%	0.2%	0.2%
2023 Estimated Other Races	4.8%	5.7%	6.3%
2023 Estimated Hispanic	3.5%	4.5%	5.1%
Income			
2023 Estimated Average Household Income	\$208,334	\$178,689	\$162,779
2023 Estimated Median Household Income	\$164,713	\$141,823	\$128,357
2023 Estimated Per Capita Income	\$75,554	\$68,561	\$64,938
Education (Age 25+)			
2023 Estimated Elementary (Grade Level 0 to 8)	1.1%	1.3%	1.5%
2023 Estimated Some High School (Grade Level 9 to 11)	1.1%	1.4%	1.8%
2023 Estimated High School Graduate	10.6%	10.8%	12.9%
2023 Estimated Some College	13.6%	14.6%	15.6%
2023 Estimated Associates Degree Only	5.7%	6.3%	6.1%
2023 Estimated Bachelors Degree Only	37.8%	36.6%	35.4%
2023 Estimated Graduate Degree	30.0%	29.1%	26.7%
Business			
2023 Estimated Total Businesses	2,004	6,892	13,285
2023 Estimated Total Employees	14,126	74,302	147,573
2023 Estimated Employee Population per Business	7.0	10.8	11.1
2023 Estimated Residential Population per Business	27.6	24.8	22.4

#### Contact Agent:





120-180 E. OLENTANGY ST, POWELL, OHIO



#### **Contact Agent:**